

- COTTON
- COCUDAKL
- KAPAS

Kedia Stock & Commodities Research Pvt. Ltd.





Cotton Complex

Commodity	Expiry	Open	High	Low	Close	% Change
COTTONCANDY	31-Jul-24	57020.00	57200.00	56740.00	56840.00	-0.11
				1-17		
COCUDAKL	19-Jul-24	2,759.00	2,765.00	2,710.00	2,716.00	-1.45
COCUDAKL	20-Aug-24	2,831.00	2,831.00	2,788.00	2,793.00	-1.24
		<u> </u>				
KAPAS	30-Apr-25	1,578.50	1,578.50	1,566.50	1,571.00	-0.16

International Rates

Commodity	Price	Open	High	Low	% Chg
US COTTON	74.04	74.09	74.27	73.97	0.27
ZCE COTTON	14965.00	14960.00	15045.00	14920.00	0.10
ZCE COTTON YARN	19255.00	19255.00	19255.00	19255.00	0.13
USDINR	83.51	83.52	83.41	83.45	-0.12

Cottoncandy fell -0.11% yesterday to 56840, as sluggish milling demand remains a concern in the face of weak yarn demand in the worldwide market. However, the downside appears to be limited since demand for Indian cotton remains robust from purchasers in countries such as Bangladesh and Vietnam, among others. There were hopes for a better crop in places like as Australia. The International Cotton Advisory Committee (ICAC) forecasts improvements in cotton-producing area, production, consumption, and trade for the 2024-25 season. Cotton stockpiles in India are predicted to shrink by about 31% in 2023/24, reaching their lowest level in more than three decades, owing to reduced production and growing consumption. Lower stockpiles will constrain exports from the world's second largest producer during the current marketing year, which ends on September 30, supporting global prices. It could also raise domestic pricing and reduce the margins of local textile producers. Cotton stockpiles at the conclusion of the 2023/24 marketing year could fall to 2 million bales (340,000 metric tonnes), according to a statement from the Cotton Association of India (CAI). India is expected to produce 30.97 million bales of cotton this season, down from 31.89 million bales last year, according to the CAI. The country's consumption is predicted to increase to 31.70 million bales, up from 31.10 million bales last year. According to the CAI, India's cotton exports this season might reach 2.20 million bales, up from 1.55 million bales the previous year. Technically, the market is in long liquidation, as open interest has dropped by -0.28% to settle at 362 while prices have fallen by -60 rupees. Cottoncandy is now receiving support at 56660, and a move below could see prices test 56470 levels, while resistance is now likely to be seen at 57120, with a move above potentially seeing prices test 57390.

Disclaimer: http://bit.ly/2ziDavw

m @kediaadvisory /kediaadvisory







Spot Rates

Commodity	Location	Price	% Chg
29 mm Cotton	राजकोट	26,834.40	-0.13
29 mm Cotton	कादी	27,058.50	0.4

Open Interest Snapshot

Commodity	Expiry	% Change	% Oi Change	Oi Status
COTTONCANDY	31-Jul-24	-0.11	-0.28	Long Liquidation

Technical Chart



BUY COTTONCANDY JUL @ 56800 SL 56400 TGT 57300-57600. MCX

Trading Levels


Commodity	Expiry	Close	R2	R1	PP	\$1	\$2
COTTONCANDY	31-Jul-24	56840.00	57390.00	57120.00	56930.00	56660.00	56470.00

Disclaimer: http://bit.ly/2ziDavw

kediaadvisory.com









10 Jun 2024



Spot Rates

Commodity	Location	Price	% Chg
Cotton Seed Oilcake	आकोला	2,800.75	0.09
Cotton Seed Oilcake	कादी	2,890.00	-0.74

Open Interest Snapshot

Commodity	Expiry	% Change	% Oi Change	Oi Status
COCUDAKL	19-Jul-24	-1.45	12.32	Fresh Selling
COCUDAKL	20-Aug-24	-1.24	16.05	Fresh Selling

Technical Chart



SELL COCUDAKL JUL @ 2740 SL 2780 TGT 2680-2640. NCDEX

Trading Levels

Commodity	Expiry	Close	R2	R1	PP	\$1	\$2
COCUDAKL	19-Jul-24	2,716.00	2785.00	2730.00	2730.00	2695.00	2675.00
COCUDAKL	20-Aug-24	2,793.00	2847.00	2804.00	2804.00	2777.00	2761.00

Disclaimer: http://bit.ly/2ziDavw













Spot Rates

Commodity	Location	Price	% Chg
Kapas	राजकोट	1,432.75	0.04
Kapas	कादी	1,436.25	-0.64

Open Interest Snapshot

Commodity	Expiry	% Change	% Oi Change	Oi Status
KAPAS	30-Apr-25	-0.16	9.15	Fresh Selling

Technical Chart



BUY KAPAS APR @ 1565 SL 1550 TGT 1580-1590. NCDEX

Trading Levels

Commodity	Expiry	Close	R2	R1	PP	S 1	S2
KAPAS	30-Apr-25	1,571.00	1584.00	1578.00	1572.00	1566.00	1560.00

Disclaimer: http://bit.ly/2ziDavw

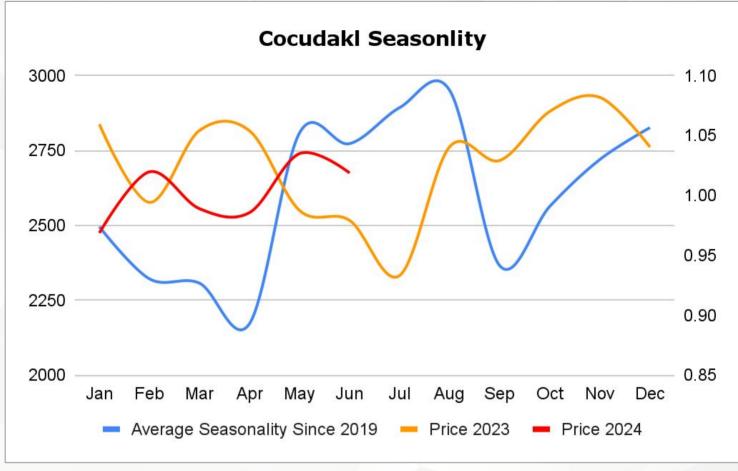


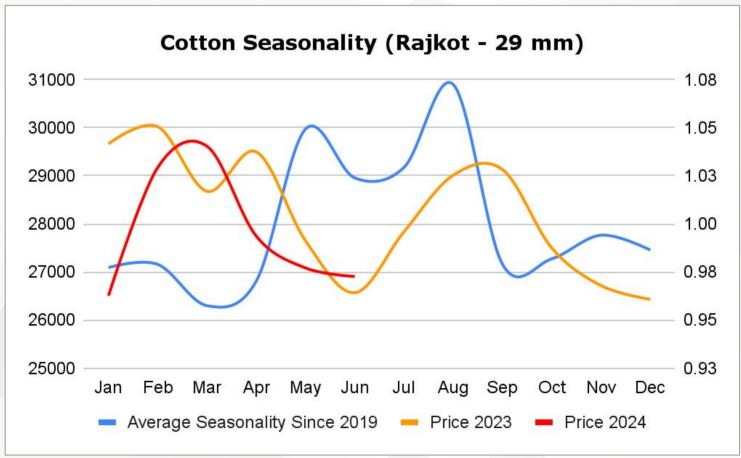












Disclaimer: http://bit.ly/2ziDavw

@kediaadvisory

/kediaadvisory

This Report is prepared and distributed by Kedia Stocks & Commodities Research Pvt Ltd. Our SEBI REGISTRATION NUMBER - INH000006156. for information purposes only. The recommendations, if any, made herein are expressions of views and/or opinions and should not be deemed or construed to be neither advice for the purpose of purchase or sale through KSCRPL nor any solicitation or offering of any investment /trading opportunity. These information/opinions/ views are not meant to serve as a professional investment guide for the readers. No action is solicited based upon the information provided herein. Recipients of this Report should rely on information/data arising out of their own investigations. Readers are advised to seek independent professional advice and arrive at an informed trading/investment decision before executing any trades or making any investments. This Report has been prepared on the basis of publicly available information, internally developed data and other sources believed by KSCRPL to be reliable. KSCRPL or its directors, employees, affiliates or representatives do not assume any responsibility for or warrant the accuracy, completeness, adequacy and reliability of such information/opinions/ views. While due care has been taken to ensure that the disclosures and opinions given are fair and reasonable, none of the directors, employees, affiliates or representatives of KSCRPL shall be liable for any direct, indirect, special, incidental, consequential, punitive or exemplary damages, including lost profits arising in any way whatsoever from the information/opinions/views contained in this Report. The possession, circulation and/or distribution of this Report may be restricted or regulated in certain jurisdictions by appropriate laws. No action has been or will be taken by KSCRPL in any jurisdiction (other than India), where any action for such purpose (s) is required. Accordingly, this Report shall not be possessed, circulated and/ or distributed in any such country or jurisdiction unless such action is in compliance with all applicable laws and regulations of such country or jurisdiction. KSCRPL requires such a recipient to inform himself about and to observe any restrictions at his own expense, without any liability to KSCRPL. Any dispute arising out of this Report shall be subject to the exclusive jurisdiction of the Courts in India.



KEDIA STOCKS & COMMODITIES RESEARCH PVT LTD

Mumbai, India

SEBI REGISTRATION NUMBER - INHO00006156

For more details, please contact: +91 93234 06035 / 96195 51022

Email: info@kediaadvisory.com

Regd.Off.: 1, 2, 3 & 4, 1st Floor, Tulip Bldg, Flower Valley Complex, Khadakpada Circle, Kalyan-(W), Mumbai-421301